Venture 500 AWNING Decal Templates:

Frame Edge

BLEED

Polycarbonate panel
rivet attachment points

LIVE area:
47.875″ wide x 9.875″ tall
This edge will be the final edge
of the decal ***after*** installation.
(Light blue area)

Venture 500 AWN Front Panel A

BLEED area:
49″ wide x 11″ tall
This edge will be the
final EDGE of the decal
before installation.
(Light magenta area)

BLEED

BLEED

BLEED

Frame Edge

BLEED

Polycarbonate panel
rivet attachment points

LIVE area:
47.875″ wide x 9.875″ tall
This edge will be the final edge
of the decal ***after*** installation.
(Light blue area)

Venture 500 AWN Rear Panel B

BLEED area:
49″ wide x 11″ tall
This edge will be the
final EDGE of the decal
before installation.
(Light magenta area)

BLEED

BLEED

BLEED

Frame Edge

BLEED

Polycarbonate panel
rivet attachment points

LIVE area:
47.875″ wide x 9.875″ tall
This edge will be the final edge
of the decal ***after*** installation.
(Light blue area)

Venture 500 AWN Right Panel C

BLEED area:
49″ wide x 11″ tall
This edge will be the
final EDGE of the decal
before installation.
(Light magenta area)

BLEED

BLEED

BLEED

Frame Edge

BLEED

Polycarbonate panel
rivet attachment points

LIVE area:
47.875″ wide x 9.875″ tall
This edge will be the final edge
of the decal ***after*** installation.
(Light blue area)

Venture 500 AWN Left Panel D

BLEED area:
49″ wide x 11″ tall
This edge will be the
final EDGE of the decal
before installation.
(Light magenta area)

BLEED

BLEED

BLEED

Front Panel A

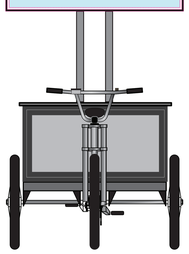

Rear Panel B

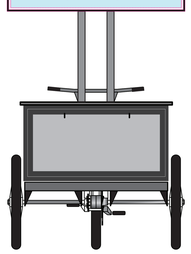

Right Panel C


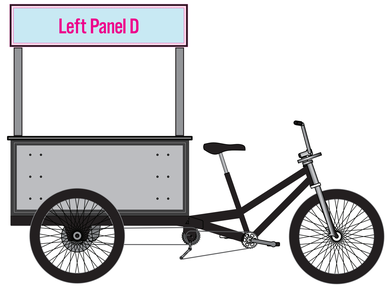
Left Panel D